



WEST VIRGINIA NORTHERN COMMUNITY COLLEGE

CERTIFICATES AND DEGREES AWARDED



Health Sciences



Liberal Arts and Sciences



Engineering Technologies



Information Technology



Human Services

FOUNDED IN 1972

PRESIDENT

DR. DANIEL MOSSER

LOCATED IN WHEELING, WV

STUDENT TO FACULTY RATIO

DEGREE LEVELS OFFERED

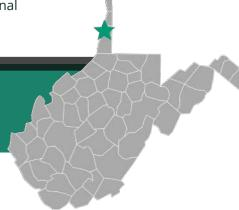
Certificate, Associate

CARNEGIE CLASSIFICATION

Associate's Colleges: High Career & Technical-High Nontraditional



LEARN MORE ABOUT WV NORTHERN COMMUNITY COLLEGE AT: www.wvncc.edu



2,091 ANNUAL HEADCOUNT ENROLLMENT 2,474 2,165 2,091 1,913 1.840 2017-18 2018-19 2019-20 2020-21 2021-22

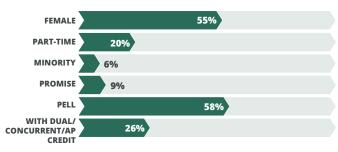
818 (V8%) ANNUAL FTE ENROLLMENT

FALL FRESHMAN CLASS PROFILE

(▼18%) Freshmen Headcount

3.27 Average HS GPA

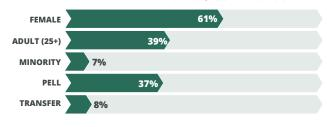
Counties Represented



STUDENT PROFILE

2,091

Annual Headcount Enrollment



STUDENT SUCCESS

49% (A1 ppt) Fall-to-Fall Retention

74% (A2 ppt) Fall-to-Spring Retention

28% (A6 ppt)

Freshman Completing 15 Hours in First Semester

5% (▲3 ppt)

Transferred to Bachelor's Programs

ASSOCIATE GRADUATION RATES (WITHIN 2 YRS | 3 YRS) FALL 2019 FIRST-TIME FRESHMAN COHORT



Within 2 Years

0% | 13% Minority

15% | 23% Pell Recipients

11% | 22% Non-Traditional (25+)

COMPLETION **DEGREES AWARDED**



62 (**V**31%) Certificate

224 (**V**24%) Associate

SHORT-TERM TRAINING **798** Completions

TOP 3 SHORT-TERM TRAINING FIELDS

- Casino Operations and Services
- Protective Services
- Health Services

GRADUATING CLASS PROFILE

Associate Degree Earners

65% Female

8% Minority

68% Pell Recipients



3.13 Average College GPA



Average Years to Degree



Average Credit Hours Earned

GRADUATE INDEBTEDNESS



42.9% with Student Loan Debt



\$16,118 Average Loan Debt

COST OF ATTENDANCE

AVERAGE TUITION & FEE RATES

\$3,940 In-State (**A**2%)

\$11,668 Out-of-State (▲2%)

FINANCIAL AID

RECIPIENTS | AWARDS



48% **Financial Aid Participation Rate**

29 | \$96,055 Promise

99 | \$358,296 WV Invests Grant

275 | \$587,846 **HEGP**

611 | \$2,273,950 Pell

187 | \$812,470 Federal Loans

6.9% 3-Year Default Rate

INSTITUTIONAL **FINANCE**

\$18.0M (A13%) Total Revenue

5% from Tuition and Fees

40% from State Appropriation

\$9.804 Appropriation per In-State FTE

\$16.4M (A10%)
Total Expenditures

39% on Instruction

WORKFORCE OUTCOMES 2017 GRADUATES



MEDIAN WAGES

(2YRS | 4YRS AFTER GRADUATION)

\$20,271 \$30,883 Certificate

\$31,251 | \$36,136